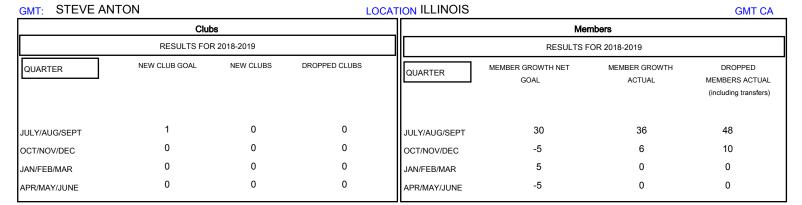
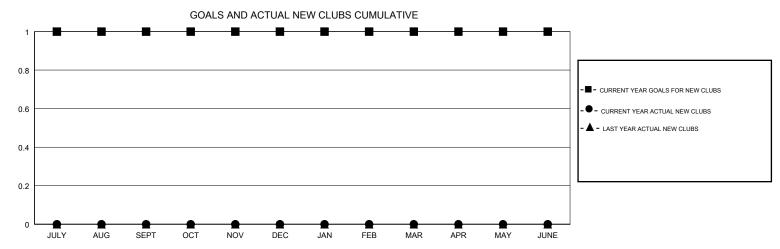


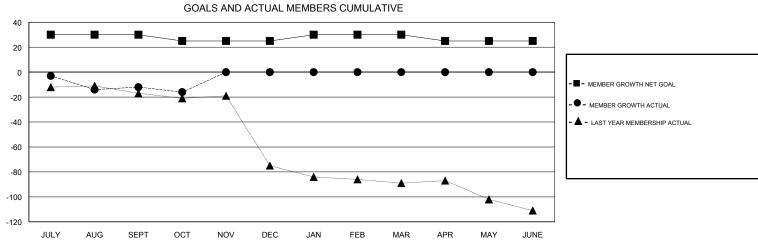
MONTHLY MEMBERSHIP PROGRESS REPORT

District 1 M

Results as of: 10/31/2018







| DROPPED CLUBS: 0 DROPPED MEMBERS | | 21 CLUBS OF 60 ADDED 1 OR MORE NEW MEMBERS | GENDER DISTRIBUTION MALE 1,300 (82.23%) FEMALE 281 (17.77%) Women Percentage Fiscal Year Goal: 10% | |
|-----------------------------------|----|--|---|-----|
| DECEASED | 11 | CLICK HERE FOR CUMULATIVE MEMBERSHIP DATA | TOTAL FAMILY UNIT MEMBERS | 189 |
| CLUB CANCELLED | 0 | | FAMILY MEMBERS PAYING HALF | 96 |
| OTHER | 47 | | DUES | 30 |
| TOTAL | 58 | | 3020 | |